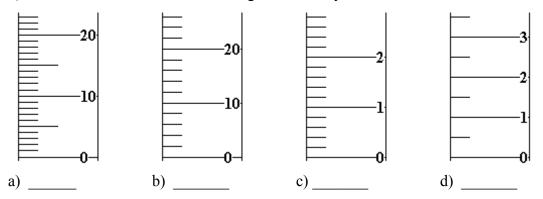
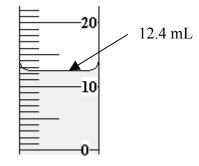
Graduated Cylinder Worksheet

A graduated cylinder can have numerous scales.

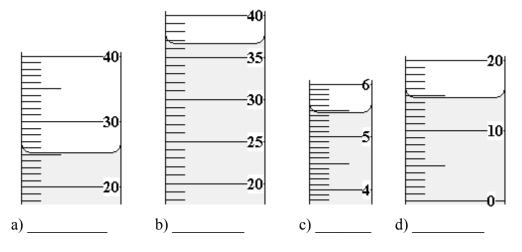
1) Determine the value for the minor grids on the cylinder.




When reading a graduated cylinder you need to keep the graduated cylinder on the desk and lower your eyes to the level of the meniscus and you read where the bottom of the meniscus is. Be sure to include one point of estimation in your reading.



2) Determine the volume of the liquids in the following cylinders:



3) Draw in the meniscus for the following readings:



The above is a worksheet created using the free meniscus utility found at http://www.jabe.com/#F

Be sure to download it to make clean and effective illustrations for worksheets, tests and quizes. Be sure to check out the other free utilities available.