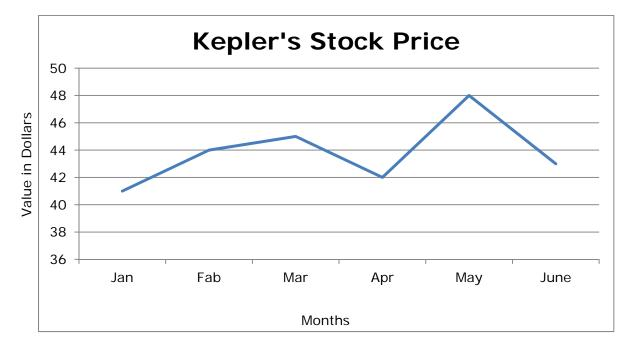
Name _

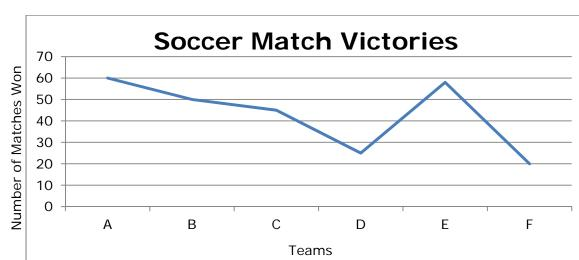
Date ___

Reading Line Graphs - Guided Lesson

Read line graphs and answer the questions that follow.



a. What was the value of Kepler's stock in February?



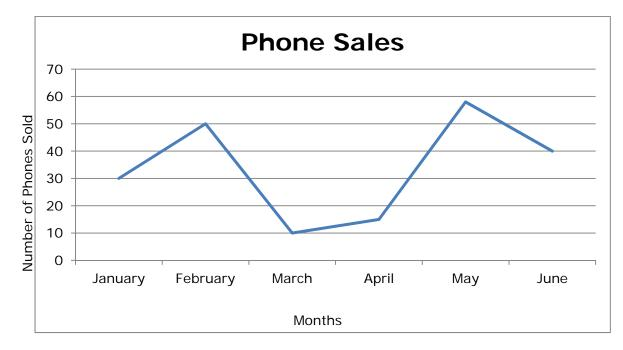
b. In which month was the stock at its highest value?

- c. Which team won the most matches?
- d. Which team lost the most matches?



Tons of Free Math Worksheets at: © <u>www.mathworksheetsland.com</u>

Name



- e. How many phones were sold in January?
- f. Which month had the greatest number of sales?

